

PHYSICAL PROPERTIES OF SENTRYGLAS® IONOPLAST INTERLAYER AND KURARAY BUTACITE®


Originally developed for glazing in hurricane zones, SentryGlas[®] ionoplast interlayers are significantly stiffer than standard PVBs such as Butacite[®]. As a result, the laminate can either bear greater loads or - at the same load - can be reduced in glass thickness without compromising safety.

TO LEARN MORE ABOUT PUSHING THE LIMITS OF GLASS, VISIT WWW.SENTRYGLAS.COM

PHYSICAL PROPERTIES OF SENTRYGLAS® AND BUTACITE®

Originally developed for glazing in hurricane zones, SentryGlas[®] ionoplast interlayers are significantly stiffer than standard PVBs such as Butacite[®]. As a result, the laminate can either bear greater loads or - at the same load - can be reduced in glass thickness without compromising safety.

STIFFNESS AND ELASTIC PROPERTIES

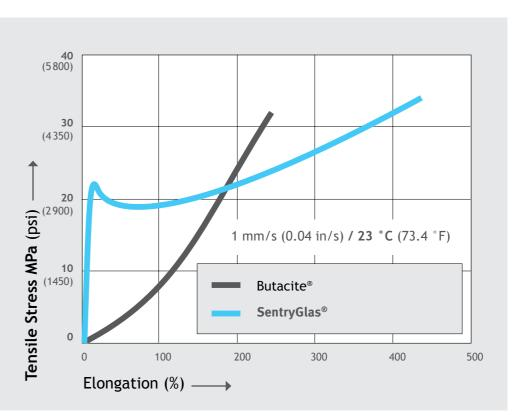


If two sheets of glass, lying on top of one another, are placed under load, they will start to bend (distort) independently. Displacement occurs between the two inner surfaces, which are in direct contact with each other. This is because one of the two surfaces is being stretched while the other is being compressed. If both sheets are laminated with an adhesive polymer interlayer, this must be able to internally compensate for the distortional differences (i.e. absorb shear forces). Shear modulus or modulus of rigidity is defined as the ratio of shear stress to the shear strain. Shear modulus' derived SI unit is the pascal (Pa), although it is normally expressed in Megapascals (MPa), or in thousands of pounds per square inch (ksi).

The shear modulus is always positive. Young's Modulus describes the material's response to linear strain. The shear modulus describes the material's response to shearing strains.

Stiffness (Young's Modulus and shear modulus) and Poisson ratio vary as a function of temperature and load duration (creep).

COMPARISON OF SHORT-TERM STIFFNESS AND STRENGTH OF BUTACITE® AND SENTRYGLAS® INTERLAYERS



HOW ARE STIFFNESS AND ELASTICITY MEASURED?

Most laminated safety glass interlayers are viscoelastic. Viscoelasticity is the property of materials that exhibit both viscous and elastic characteristics when undergoing deformation. Viscous materials resist shear flow and strain linearly with time when a stress is applied. Elastic materials strain when stretched and quickly return to their original state once the stress is removed. Viscoelastic materials therefore have elements of both of these properties and as such exhibit timedependent strain. Important materials design values for the calculation of stresses and deformations are represented by the elastic constants, i.e. the modulus of elasticity (Young's Modulus) and Poisson's ratio. The modulus of elasticity, which by definition can be used as a direct comparison parameter for material stiffness, shows a dependence on the material and temperature.

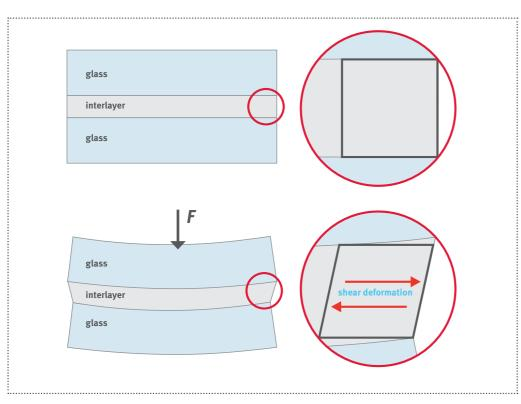
For designers of architectural glazing, it is therefore important to assess the likelihood of achieving full design load at the design temperature and load duration. How can structural designers ensure that the specified laminated safety glass interlayer is capable of meeting the design specification and building codes? The appropriate elastic property values need to be selected for the design case and assigned to an effective elastic interlayer. Kuraray Glass Laminating Solutions can provide technical support and guidance here.

COMPARISON TESTS: SENTRYGLAS® VS **BUTACITE® PVB INTERLAYERS**

When exposed to sudden, short temporary loads, PVB interlayers such as Butacite® are able to internally compensate for the distortional differences (i.e. absorb shear forces) due to the glass sheets. Therefore, laminated safety glass produced with PVB interlayer provides excellent protection against, for example, the effects of vandalism, hurricanes or explosions. However, standard PVB is a soft polymer that starts to creep under

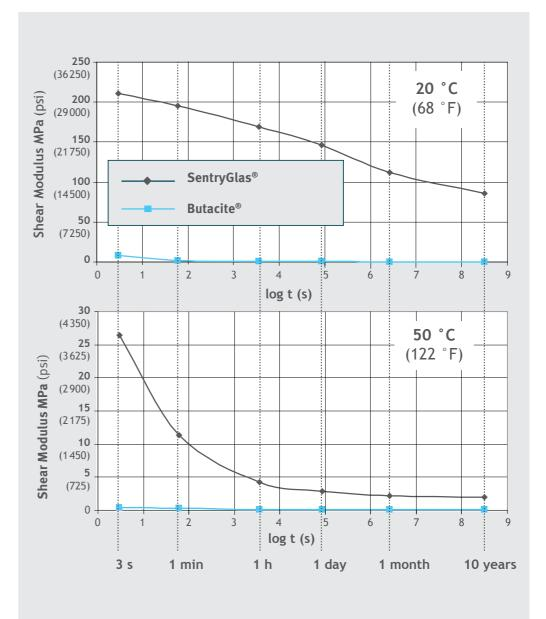
long-term loads. As a result, two glass sheets laminated together using PVB - and exposed to a long-term flexural load - behave in exactly the same way as two sheets that have not been joined together. Therefore, static calculations to date only consider the properties of the glass components and not of the overall laminate coupling effect of laminated safety glass.

EFFECT UNDER BENDING LOAD



Laminated safety glass with SentryGlas® interlayers react quite differently to PVB interlayers. In tensile tests, the strength of SentryGlas® is considerably higher than PVB. In addition, the stiffness of SentryGlas® is up to 100 times greater than PVB.

STIFFNESS (SHEAR MODULUS) OF BUTACITE® PVB AND SENTRY-**GLAS® INTERLAYERS AT ROOM AND ELEVATED TEMPERATURES**



When designing static-loaded laminated glass panels, structural engineers must consider the changes in the mechanical properties and behavior of the interlayer, in particular, the constraints when using PVB rather than SentryGlas® ionoplast.

In order to evaluate the elastic properties of laminated safety glass interlayers over a range of specific test temperatures and load duration (time), Kuraray Glass Laminating Solutions has conducted a series of tests

on SentryGlas[®] (SG5000) interlayers, using monolithic / tempered glass.

dynamic mechanical analysis and creep tests (according to ASTM D 4065). In these tests, the interlayer was subjected to a specific load at different temperatures from 10 °C (50 $^{\circ}$ F) up to 80 $^{\circ}$ C (176 $^{\circ}$ F) for a duration of time ranging from 1 second up to 10 years. As well as internal tests by Kuraray Glass Laminating Solutions, external independent tests have also been conducted, including comparison tests of SentryGlas®, PVB and

The stiffness behavior of SentryGlas® at increased temperatures also shows improvements compared to PVB.

→ see APPENDIX in this chapter

RESULTS

The results of all two sets of tests consistently showed that the rate of deflection of laminated safety glass with SentryGlas® was less than half of that with the PVB interlayer, and that this rate of deflection is similar to - or even less than - that recorded with the monolithic sheet. Mechanical tension accumulated in the glass was correspondingly lower.

CONCLUSIONS

The test results above (and subsequent tests) show that the stiffness of SentryGlas® interlayer is so high that there is an almost perfect transfer of load between the glass sheets. This applies to a wide temperature range and also under long-term conditions. This means it is possible to produce high load-bearing laminates from SentryGlas[®] with exceptional performance / weight ratio.

SIGNIFICANT BENEFITS

Compared to PVB laminates, laminates with SentryGlas[®] provide significant opportunities for designers in the following areas:

- Reduction of glass thickness (often in the region of one to two standard glass thicknesses).
- Installation of larger glass panels at determined loads.
- Or, a reduction in the number of fixing points for frameless glazing.
- Significant increase in post-glass breakage performance.

FOR USERS, THIS ENABLES BOTH A REDUCTION IN COSTS AND A REDUCTION IN THE OVERALL WEIGHT OF THE GLAZING.

APPENDIX

ELASTIC PROPERTIES OF SENTRYGLAS® SG5000 FOR STRUCTURAL CALCULATIONS

Data has been evaluated according to ASTM.

Υοι	ung's Modulus E	Load Duration							
MPa (psi)		1 s	3 s	1 min	1 h	1 day	1 mo	10 yrs	
	10 °C	692.	681.	651.	597.	553.	499.	448.	
	(50 °F)	(1.00 E+05)	(98745)	(94395)	(86565)	(80185)	(72355)	(64960)	
	20 °C	628.	612.	567.	493.	428.	330.	256.	
	(68 °F)	(91060)	(88740)	(82215)	(71 485)	(62060)	(47850)	(37 120)	
	24 °C	581.	561.	505.	416.	327.	217.	129.	
	(75 °F)	(84245)	(81 345)	(73225)	(60 320)	(47415)	(31 465)	(18705)	
0	30 °C	442.	413.	324.	178.	148.	34.7	15.9	
nre	(86 °F)	(64090)	(59885)	(46980)	(25810)	(21460)	(5032)	(2306)	
Temperature	40 °C	228.	187.	91.6	27.8	13.6	9.86	8.84	
npe	(104 °F)	(33060)	(27115)	(13282)	(4031)	(1972)	(1430)	(1282)	
Ter	50 °C	108.	78.8	33.8	12.6	8.45	6.54	6.00	
	(122 °F)	(15660)	(11426)	(84901)	(1827)	(1225)	(948.3)	(870)	
	60 °C	35.3	24.5	10.9	5.10	3.87	3.24	2.91	
	(140 °F)	(5119)	(3553)	(1581)	(739.5)	(561.2)	(469.8)	(422)	
	70 °C	11.3	8.78	5.64	2.52	1.77	1.44	1.35	
	(158 °F)	(1639)	(1273)	(817.8)	(365.4)	(256.7)	(208.8)	(195.8)	
	80 °C	4.65	3.96	2.49	0.96	0.75	0.63	0.54	
	(176 °F)	(674.3)	(574.2)	(361.1)	(139.2)	(108.8)	(91.4)	(78.3)	

Kuraray Glass Laminating Solutions:

PHYSICAL PROPERTIES OF SENTRYGLAS® IONOPLAST INTERLAYER AND KURARAY BUTACITE®

Shear Modulus G		Load Duration							
MPa (psi)		1 s	3 s	1 min	1 h	1 day	1 mo	10 yrs	
Temperature	10 °C (50 °F)	240. (34800)	236. (34220)	225. (32625)	206. (29870)	190. (27550)	171. (24795)	153. (22185)	
	20 °C (68 °F)	217. (31 465)	211. (30595)	195. (28275)	169. (24505)	146. (21 170)	112. (16240)	86.6 (12557)	
	24 °C (75 °F)	200. (29000)	193. (27985)	173. (25085)	1 42. (20590)	111. (16095)	73.2 (10614)	43.3 (6279)	
	30 °C (86 °F)	151. (21895)	141. (20445)	110. (15950)	59.9 (8686)	49.7 (7207)	11.6 (1682)	5.31 (770)	
	40 °C (104 °F)	77.0 (11165)	63.0 (9135)	30.7 (4452)	9.28 (1 346)	4.54 (658.3)	3.29 (477.1)	2.95 (427.8)	
	50 °C (122 °F)	36.2 (5249)	26.4 (3828)	11.3 (1639)	4.20 (609)	2.82 (408.9)	2.18 (316.1)	2.00 (290)	
	60 °C (140 °F)	11.8 (1711)	8.18 (1186)	3.64 (527.6)	1.70 (246.5)	1.29 (187.1)	1.08 (156.6)	0.97 (140.7)	
	70 °C (158 °F)	3.77 (546.7)	2.93 (424.9)	1.88 (272.6)	0.84 (121.8)	0.59 (85.6)	0.48 (69.6)	0.45 (69.6)	
	80 °C (176 °F)	1.55 (224.8)	1.32 (191.4)	0.83 (120.4)	0.32 (46.4)	0.25 (36.3)	0.21 (30.5)	0.18 (26.1)	

		Load Duration							
Poi	sson Ratio, √	1 s	3 s	1 min	1 h	1 day	1 mo	10 yrs	
	10 °C (50 °F)	0.442	0.443	0.446	0.450	0.454	0.458	0.463	
	20 °C (68 °F)	0.448	0.449	0.446	0.459	0.464	0.473	0.479	
e.	24 °C (75.2 °F)	0.452	0.453	0.458	0.465	0.473	0.482	0.489	
tur	30 °C (86 °F)	0.463	0.466	0.473	0.485	0.488	0.497	0.499	
era	40 °C (104 °F)	0.481	0.484	0.492	0.498	0.499	0.499	0.499	
Temperature	50 °C (122 °F)	0.491	0.493	0.497	0.499	0.499	0.500	0.500	
۳	60 °C (140 °F)	0.497	0.498	0.499	0.500	0.500	0.500	0.500	
	70 °C (158 °F)	0.499	0.499	0.500	0.500	0.500	0.500	0.500	
	80 °C (176 °F)	0.500	0.500	0.500	0.500	0.500	0.500	0.500	

Copyright ©2014 Kuraray. All rights reserved. Photo cover: Seele.

SentryGlas® is a registered trademark of E. I. du Pont de Nemours and Company or its affiliates for its brand of interlayers. It is used underlicense by Kuraray.

The information provided herein corresponds to our knowledge on the subject at the date of its publication. This information may be subject to revision as new knowledge and experience becomes available. The data provided fall within the normal range of product properties and relate only to the specific material designated; these data may not be valid for such material used in combination with any other materials or additives or in any process, unless expressly indicated otherwise. The data provided should not be used to establish specification limits or used alone as the basis of design; they are not intended to substitute for any testing you may need to conduct to determine for yourself the suitability of a specific material for your particular purposes. Since Kuraray cannot anticipate all variations in actual end-use conditions, Kuraray make no warranties and assume no liability in connection with any use of this information. Nothing in this publication is to be considered as a license to operate under a recommendation to infringe any patent rights. Document Ref. GLS-TECBU-2014-01

REGIONAL CONTACT CENTERS

Kuraray Co., LTD Ote Center Bldg. 1-1-3, Otemachi Chiyoda-ku, Tokyo, 100-8115, Japan Phone: +81 3 6701 1508

Kuraray Europe GmbH **Glass Laminating Solutions** Philipp-Reis-Str. 4 65795 Hattersheim, Germany Phone: +49 (0) 69 30585300

Kuraray Americas, Inc. 2625 Bay Area Blvd. #600 Houston TX 77058, USA Phone: +1.800.423.9762

Kuraray Mexico S.de R.L. de C.V. Homero 206, Polanco V seccion, cp 11570, Mexico City, Mexico Phone: (55) 5722 1043

For further information about SentryGlas[®], please visit www.sentryglas.com

